

18th November 2021

UK inflation reaches +4.2%yy (October 2021)

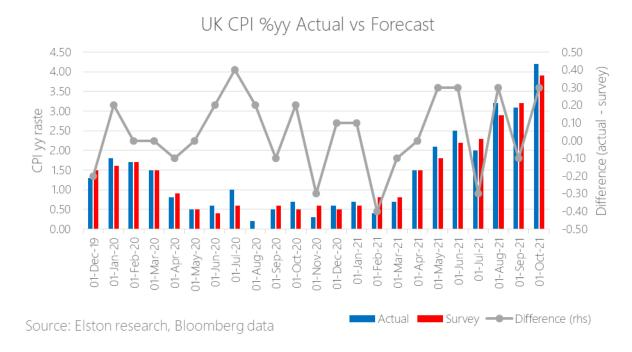
- UK inflation reaches 4.2%yy in October
- Ahead of 3.9%yy estimate, and +3.1%yy in September
- Bank of England expects peak of +5% in April 2022

Ahead of estimates

UK CPI print for October came in at 4.2%yy vs 3.9% estimate and 3.1%yy in September.

Inflation rates were higher than expected and the highest in a decade, putting more pressure on the Bank of England to raise interest rates and creating a palpable squeeze on cost of living for households through the winter. The increase was driven by energy prices and the impact of supply shortages across the economy.

In the chart below to what extent UK inflation has varied, relative to forecasts. The greater the positive difference between actual and surveyed estimate, the greater the "shock".



This is still below 2011 levels, and whilst economists still expect inflation to moderate to trend rates, we are concerned that they are behind the curve.





Where are breakeven rates

The UK 5 year breakeven rate is at 4.34%, following the announcement, compared to 4.16% end October and 2.72% at end 2020.



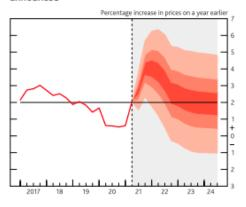
Inflation scenarios

In its latest Monetary Policy Committee report, the Bank of England's central scenario is that inflation could peak at +5% in April 2022, a material increase compared to their previous estimate of a +4% peak "near-term". The breadth of the range of potential outcomes has also broadened. Forecasts could vary further depending on supply chain issues and energy/gas pressure.



August 2021 Outlook

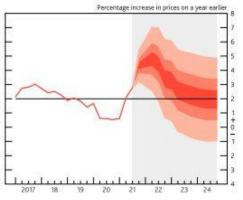
Chart 1.4: CPI inflation projection based on market interest rate expectations, other policy measures as announced



The fan chart depicts the probability of various outcomes for CPI inflation in the future. It has been conditioned on the assumptions in Table 1.A footnote (b). If economic circumstances identical to today's were to prevail on 100 occasions, the NPIC's best collective judgement is that inflation in any particular quarter would like within the darkst central band on only 30 of hose occasions. The fan chart is constructed so that outturns of inflation are also expected to lie within each pair of the lighter red areas on 30 occasions. In any particular quarter of the forecast period, inflation is therefore expected to lie somewhere within the fans on 90 out of 100 occasions. And on the remaining 10 out of 100 occasions inflation can fall anywhere outside the red area of the fan chart. Over the forecast period, this has been depicted by the light grey background. See the box on pages 48–49 of the May 2002 inflation Report for a fuller description of the fan chart and what it represents.

November 2021 Outlook

Chart 1.4: CPI inflation projection based on market interest rate expectations, other policy measures as announced



The fan chart depicts the probability of various outcomes for CPI inflation in the future. It has been conditioned on the assumptions in Table 1.A footnote (b). If economic circumstances identical to today's were to prevaid on 100 occasions, the MPC's best Collective judgement is that inflation in any particular quarter would lie within the darkest central band on only 30 of those occasions. The fan chart is constructed so that outstames of inflation are also expected to lie within each pair of the lighter red areas on 30 occasions. In any particular quarter of the forecast period, inflation is therefore expected to its somewhere within the fans on 90 out of 100 occasions. And on the remaining 10 out of 100 occasions inflation can fall anywhere outside the red area of the fan chart. Over the forecast period, this has been depicted by the light grey background. See the box on pages 48–49 of the May 2002 Inflation Report for a fuller description of the fan chart and what it represents.

Source: Bank of England, MPC Minutes

Summary

We focus on 5 year breakeven rates as in indicator of market-implied inflation expectations.

Inflation is proving to be more persistent than transitory. How to incorporate inflation protection strategies in place of nominal bonds remains a key focus for decision-makers.

We believe a layered approach makes sense, incorporating real asset exposure and (value-biased) equities.

Henry Cobbe

Elston Consulting





Find out more

For more insights and information on research, portfolios and indices, visit:

www.elstonsolutions.co.uk or NH ETF<Go>

www.elstonsolutions.co.uk

ABOUT ELSTON

We research, design and build investment solutions with and for asset owners, managers and advisers.

Our Research & CPD focuses on multi-asset strategies, index funds and ETFs.

NOTICES

With reference to the European Union Directive 2014/65/EU on markets in financial instruments ("MiFID II"): this Report does not provide a recommendation for an action, provides information freely available for public consumption and does not therefore constitute "Research" as defined by MiFID II. This is because this report contains purely factual information on one or several financial instruments or issuers and does not explicitly or implicitly recommend or suggest an investment strategy. It does not therefore constitute an investment recommendation as defined within the meaning of Article 3(1)(35) of EU Markets Abuse Regulation ("MAR"), in conjunction with Article 3(1)(34) of MAR. For further information, please refer to ESMA guidance ESMA70-145-111 Version 12.

With reference to the European Union's Market Abuse Regulation (Regulation (EU) 596/2014): we warrant that the information in this report is presented objectively, and the following commercial interests are hereby disclosed: Elston Consulting Limited creates research portfolios and administers indices that may or may not be referenced in this report. If referenced, this is clearly designated and is to raise awareness and provide purely factual information as regards these portfolios and/or indices.

An "Index" is a Regulated Benchmark. An "Index Portfolio" is not a regulated benchmark but a research portfolio of index-tracking investments with a periodic rebalancing scheme.

All company, product and service names and trademarks used in this article are for identification purposes only and are the property of their respective owners, and their usage does not imply endorsement.

This document is not an advertisement or financial promotion. It is provided for informational purposes only and is not intended to be an offer or solicitation, or the basis for any contract to purchase or sell any security or other instrument, or for Elston Consulting Limited to enter into or arrange any type of transaction as a consequence of any information contained herein.

This document is issued by Elston Consulting Limited registered in England & Wales, registration number 07125478, registered office: 1 King William Street, London EC4N 7AF.

© Elston Consulting Limited. All rights reserved No unauthorised reproduction.